
Partition and label each shape.


Ex) Split the shape into 4 equal parts and label each part.



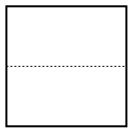
2) Split the shape into 3 equal parts and label each part.



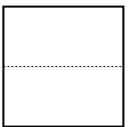
4) Split the shape into 6 equal parts and label each part.




6) Split the shape into 6 equal parts and label each part.




8) Split the shape into 8 equal parts and label each part.




1) Split the shape into 8 equal parts and label each part.




3) Split the shape into 2 equal parts and label each part.




5) Split the shape into 2 equal parts and label each part.



7) Split the shape into 4 equal parts and label each part.




9) Split the shape into 3 equal parts and label each part.



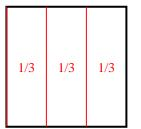
Math

Partition and label each shape.

Ex) Split the shape into 4 equal parts and label each part.




2) Split the shape into 3 equal parts and label each part.



4) Split the shape into 6 equal parts and label each part.




6) Split the shape into 6 equal parts and label each part.



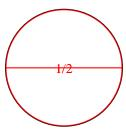
8) Split the shape into 8 equal parts and label each part.

1/8	1/8	1/8	1/8
1/8	1/8	1/8	1/8

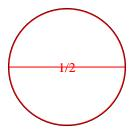
1) Split the shape into 8 equal parts and label each part.



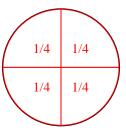
3) Split the shape into 2 equal parts and label each part.



5) Split the shape into 2 equal parts and label each part.



7) Split the shape into 4 equal parts and label each part.



9) Split the shape into 3 equal parts and label each part.

1/3	1/3	1/3
-----	-----	-----